

Project Title

ODySSEy: a new Data Science Platform for crunching and harmonizing various sources of data to improve Emergency Department and Radiology services for day to day operations

Project Lead and Members

- Eng Hock Marcus Ong
- Nan Liu
- Tim Ee Lionel
- Cheng Shao Wei Sean Lam
- Hing Pong Matthew Che

Organisation(s) Involved

Singapore General Hospital, Duke NUS, SingHealth

Healthcare Family Group(s) Involved in this Project

Medical, Healthcare Data Science

Applicable Specialty or Discipline

Emergency, Radiology, Data Engineering

Aim(s)

To handle and process medical images, link them with individual electronic medical records for modelling and other advanced techniques.

Background

See poster appended/below

Methods

See poster appended/below



CHI Learning & Development (CHILD) System

Results

See poster appended/below

Conclusion

See poster appended/below

Additional Information

Singapore Healthcare Management (SHM) Congress - 2nd Prize (Communications) category

Project Category

Technology

Data Analytics, Machine Learning, Artificial Intelligence

Keywords

Clinical Patient Assessment, Radiology Reporting, Specialized Data Platform, Odyssey (On-Premise Data Science And System Explorer Platform), Electronic Medical Records, Clinical Decision Support System, Structured and Un-Structured Data, Machine Learning, Artificial Intelligence (AI)

Name and Email of Project Contact Person(s)

Name: Eng Hock Marcus Ong

Email: singaporehealthcaremanagement@singhealth.com.sg

ODySSEy: a new Data Science Platform for crunching and harmonizing various sources of data to improve **Emergency Department and Radiology services** for day-to-day operations

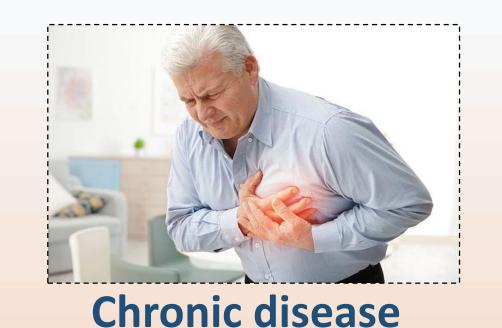
Singapore Healthcare Management 2022

Eng Hock Marcus, Ong¹; Nan Liu²; Tim Ee Lionel, Cheng¹ Shao Wei Sean, Lam³; Hing Pong Matthew, Che³

¹Singapore General Hospital, ²Duke-NUS, ³SingHealth

Background


The Emergency Department (ED) faces heavy demand for urgent clinical patient assessments and radiology reporting.

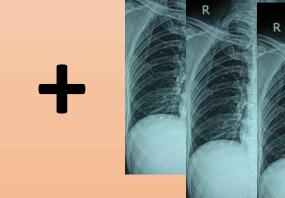


0101010101001100101010101010

Methodology

Using structured data (e.g. electronic medical records), there is potential to develop risk scores and predictive modelling using machine learning.





Structured Data

approaches.

Un-structured Data

The unstructured data (e.g. medical images) can also be interpreted by Artificial Intelligence methods.

Interpreting medical images using AI also has potential

to improve efficiency and speed up reporting in urgent situations. Both types of data can also be linked and used for multi-modal AI prediction

Data Engineer

Collaboration

A specialised data platform

(ODySSEy, On-premise Data Science

individual electronic medical records

for modelling and other advanced

techniques. The data needs to be

data platform for researchers and

stakeholders such as trusted third

parties, data engineers and data

scientists to access in order to

develop useful clinical decision

for healthcare researchers in

to serve this purpose.

support systems. This data platform

SingHealth that has been designed

placed in a trusted and secured

and System Explorer Platform) is

required to handle and process

medical images, link them with

The clinical scientists and researchers feature a case study using Chest X-Rays (CXR) linked with ED data to pilot a workflow for clinical decision support in the ED.



Analyst

1110010101010000

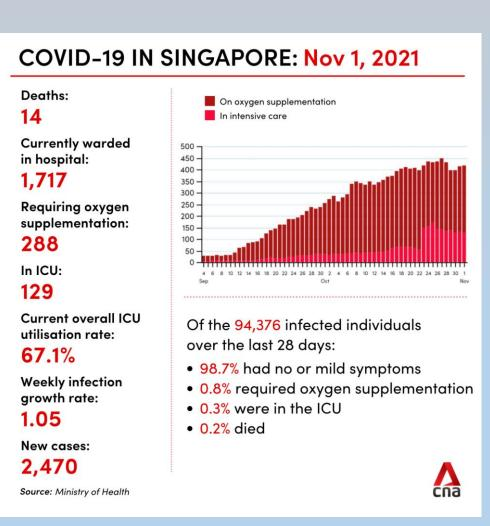
Result & Discussion

The data pre-processing and feature engineering has been found to be the main driver of model performance in many machine learning (ML) and artificial intelligence (AI) applications. It is a crucial step in the machine learning pipeline.

> In this case, the researchers can use a common key field (e.g. accession no) to link structured data (ED) and unstructured data (CXR) for creating or transforming some new features. That is a turning point of the data preparation processes to provide good quality variables for the next stage in modelling.

Interdisciplinary

Good features selection makes the subsequent modelling step easy and the resulting model more capable of completing the desired task.





Emergency Medicine

Consultant

Diagnostic Radiologist



Outcome

By doing so, the researchers can improve the accuracy of the model. It will save a lot of processing time in A&E. Good feature engineering can be the difference between a poor model and

Conclusion

The clinical scientists saw an urgent need to use our health system for day-to-day operation The accurate forecast of emergency patient appointment scheduling decisions. They whole-system response was in order to protect

data to support our health systems support as well as current COMD-19 situation flow is of great importance to optimize realized how important a comprehensive, the health system from being overwhelmed

and to save lives. Patient-Clinician communication becomes more effective and makes fast decision.